

Resilient Sound Isolation Wall and Ceiling Clips Model IsoMax - Patent No. 7,093,814



Low Cost, Space Saving Walls and Ceilings

Designers wanting low-cost, space-saving ceilings and walls that provide superior noise control employ Kinetics Model IsoMax resilient sound isolation clips. Model IsoMax, attached to ceiling joists, wall studs, or masonry, simply and easily secures drywall furring channel. One or more layers of gypsum board are hung to the furring channel using common construction practices. Offering higher STC values than drywall attached to resilient channel, Model IsoMax ensures that installers will not inadvertently screw through the "resilient" leg of the channel into the joist or stud. This feature cannot be underestimated given the frequent, unknown occurrences where resilient channel is accidentally rendered ineffective because it is hard-attached.

Benefits

- Highly effective sound control at lowest installed cost for walls and ceilings.
 +7 STC points versus RC Channel.
- Error free installation of standard drywall furring channel. Eliminates accidental short circuiting common with RC Channel
- Low-profile design; maximizes available occupied space and reduces materials vs. double stud wall design
- Flexible "snap-on" clips install quickly, and allow for height adjustments during installation of channel



UL Fire Rated Assemblies Design No. L583

Floor/Ceiling Assembly **allows the broadest range of joist or truss assemblies** including: engineered "I" joists, wood and steel trusses, 2 x 10 wood joists, and parallel chord trusses. Allows fiberglass or mineral wool insulation with two (2) layers of gypsum wallboard.

More UL fire rated assemblies detailed online at kineticsnoise.com/arch/isomax/ul.aspx.

Ceilings Design No. L546

Design No. V477

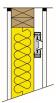
Design No. V489

Walls Design No. U305 Design No. U419

KINETICS ARCHITECTURAL SOUND ISOLATION

Sound Tests for Airborne and Impact Noise - STC and IIC

Tested Composite Wall Constructions per ASTM E90 and ASTM E413 at Riverbank Labs.



STC 57

+7 STC improvement compared to the same wall with resilient channel. Request our report, <u>IsoMax vs RC</u>, for details

Wood Stud partition, 2×4 , 16" O.C. with 5/8" gypsum board, one layer each side. Fiberglass in cavity. IsoMax clips and 7/8" furring channel.

Additional IsoMax STC and IIC test results:

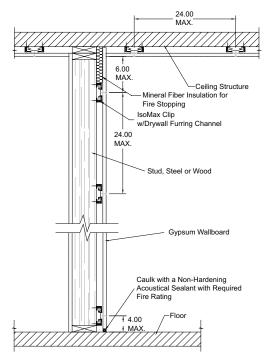
IIC 57 - Wood I-Joist floor/ceiling assembly with wood floor

STC 60 - 63 -Steel Stud wall assemblies **STC 66** - Gypsum board ceiling/concrete slab **IIC 58** - Gypsum board ceiling/concrete slab/wood floor on 1/8" mat

Complete sound tests available online at kineticsnoise.com/arch/tests/isomax.aspx

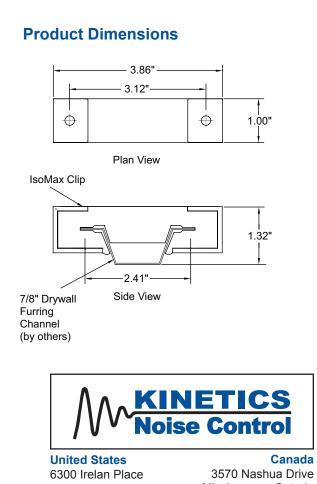
Typical Construction Detail

Clips typically spaced 48" apart on channels.





Wood stud partition, 2 x 4, 16" O.C. with 5/8" gypsum board, one layer one side, two layers on opposite side. Fiberglass in cavity. IsoMax clips and 7/8" furring channel.



6300 Irelan Place P.O. Box 655 Dublin, Ohio 43017 Phone: 614-889-0480 Fax: 614-889-0540 Canada 3570 Nashua Drive Mississauga, Ontario L4V 1L2 Phone: 905-670-4922 Fax: 905-670-1698

www.kineticsnoise.com sales@kineticsnoise.com

Download Model IsoMax information including three-part specification, installation guidelines, and typical installation drawings at **www.kineticsnoise.com/arch/isomax**. Call the factory at 800-959-1229 if needing additional information; ask for Architectural sales. Purchase Model IsoMax and accessories through your local sales representative (**www.kineticsnoise.com/arch/rep/**).

Kinetics Noise Control, Inc. is continually upgrading the quality of our products. We reserve the right to make changes to this and all products without notice.